11

N-Phosphinovlnitroso Compounds: New Asymmetric N-O Heterodienophiles and Nitroxyl Delivery Agents

Roy W. Ware, Jr., and S. Bruce King*

Department of Chemistry, Wake Forest University Winston-Salem, North Carolina 27109

Received March 12, 1999

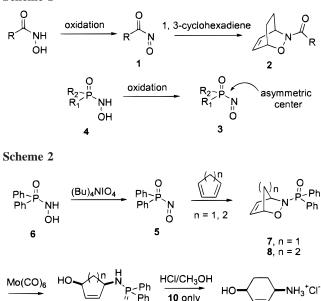
Nitroso compounds occupy a prominent position in organic chemistry as both useful synthetic intermediates and molecules of biological interest.¹ Acyl nitroso compounds (1) react with conjugated 1,3-dienes as N-O heterodienophiles to produce N-acyl-3,6-dihydro-1,2-oxazines (2), highly functionalized cycloadducts that represent the starting point for the asymmetric synthesis of many nitrogen-containing compounds (Scheme 1).² Interest in the diverse interactions of nitric oxide (NO) with various biological systems has led to the identification, synthesis, and characterization of new NO donor molecules, including many nitroso-containing compounds.³ We wish to report the formation of N-phosphinoylnitroso compounds (3), new asymmetric (when $R_1 \neq R_2$) reactive intermediates, which diastereoselectively react with 1,3-dienes as N-O heterodienophiles. This reactivity allows the direct and stereoselective introduction of the Lewis basic phosphinamide functional group present in a number of asymmetric catalysts.⁴ In addition to the potential synthetic utility of these molecules, N-phosphinoylnitroso compounds (3), produced by the oxidation of N-phosphinoylhydroxylamines (4, Scheme 1), hydrolyze to liberate nitroxyl (HNO), the biologically important reduced form of nitric oxide.5

The intermediacy of N-phosphinoylnitroso compound (5) is indicated from trapping experiments with 1,3-dienes (Scheme 2). Periodate oxidation of N-(diphenylphosphinoyl)hydroxylamine (6),⁶ in the presence of 1,3-cyclopentadiene or 1,3-cyclohexadiene produced cycloadducts 7 and 8 in 80 and 88% yield, respectively (Scheme 2). Molybdenum hexacarbonyl N-O bond reduction afforded the corresponding alcohols (9 and 10, 53 and 78% yield, respectively) that were further characterized by acetylation (Scheme 2).⁷ This sequence of reactions provides a direct and stereoselective method for the introduction of the phosphinamide functional group into the variety of compounds accessible through Scheme 1. Acid methanolysis of (10) removed the phosphinamide group affording the hydrochloride salt of the amino alcohol (11) in 49% yield (Scheme 2).

Table 1 summarizes the products and yields of the reactions of *N*-phosphinoylnitroso compound (5) with acyclic (entries 1-6), electron-rich (entries 1, 3, 4, and 6), electron-poor (entry 5), and aromatic (entry 7) 1,3-dienes. Compound 5, formed by the periodate oxidation of 6, regioselectively reacted with unsymmetric 1,3-dienes to produce the corresponding cycloadducts

- (2) (a) Vogt, P. F.; Miller, M. J. Tetrahedron 1998, 54, 1317-1348. (b) Streith, J.; Defoin, A. Synthesis 1994, 1107-1117. (c) Kirby, G. W. Chem. Soc. Rev. 1977, 6, 1-24.
- (3) Feelisch, M.; Stamler, J. S. In *Methods in Nitric Oxide Research*; Feelsich, M., Stamler, J. S., Eds.; Wiley: Chichester, 1996; Chapter 7. (4) Gamble, M. P.; Smith, A. R. C.; Wills, M. J. Org. Chem. **1998**, 63,
- 6068-6071.

Scheme 1



(entries 3-6). The structure of the major regioisomer (14) from the reaction of 5 with *trans*-piperylene was determined by ${}^{13}C$ NMR chemical shift analysis of the methine carbon.⁸ The structures of 16 and 18 were determined by ¹³C NMR chemical shift analysis, and the structure of 17 was determined by singlecrystal X-ray crystallography.9 The observed regiochemistry for entries 4-6 is consistent with that expected on the basis of previous results from cycloadditions between acyl nitroso compounds and similar 1,3-dienes and on the basis of theoretical arguments.^{10,11} Heating **19** overnight at 80 °C in the presence of 1,3-cyclohexadiene produced 8 in 52% yield demonstrating the ability of 19 to produce 5 non-oxidatively through a retro-Diels Alder reaction similar to acyl nitroso cycloadducts of this diene.2c,12

10. n = 2

Experiments with a racemic asymmetric N-phosphinoylnitroso compound demonstrate the diastereoselective cycloaddition of these reactive intermediates. Periodate oxidation of N-(benzylphenylphosphinoyl)hydroxylamine (20), in the presence of 1,3cyclopentadiene or 1,3-cyclohexadiene produced chromatographically separable mixtures of the diastereomeric cycloadducts 22a,b (85% yield, 35:1 = 22a/22b, Scheme 3) and 23a,b (87% yield, 21:1 = 23a/23b, Scheme 3). The relative stereochemistry of the major cycloadducts (22a and 23a) was determined by singlecrystal X-ray crystallography.¹³ While a clear mechanistic ex-

(8) Defoin, A.; Pires, J.; Streith, J. Synlett 1990, 111-113.

⁽¹⁾ The Chemistry of Amino, Nitroso, and Nitro Compounds and Their Derivatives; Patai, S., Ed.; John Wiley and Sons: Chichester, 1982; Supplement F. Parts 1 and 2.

⁽⁵⁾ Fukuto, J. M.; Chiang, K.; Hszeih, R.; Wong, P.; Chaudhuri, G. J. Pharmacol. Exp. Ther. 1992, 263, 546–551.
(6) Harger, M. J. P.; Shimmin, P. A. Tetrahedron 1992, 48, 7539–7550.

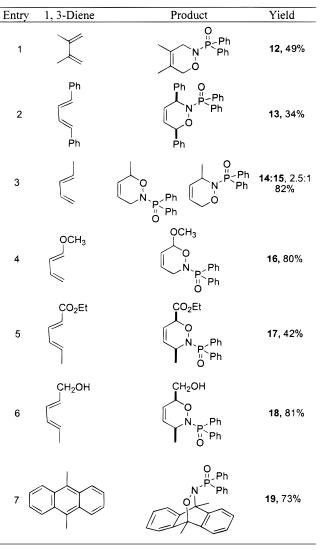
⁽⁷⁾ Ghosh, A.; Ritter, A.; Miller, M. J. J. Org. Chem. 1995, 60, 5808-5813

M.; Streith, J. *Tetrahedron Asymmetry* **199**, 2, 1209–1221. (b) Defoin, A.; Pires, J.; Streith, J. *Synlett* **1991**, 417–419. (c) Defoin, A.; Fritz, H.; Schmidlin, C.; Streith, J. *Helv. Chim. Acta* **1987**, 70, 554–569. (d) Baldwin, J. E.; Otsuka, M.; Wallace, P. M. *Tetrahedron* **1986**, 42, 3097–3110. (e) Boger, D. L.; Patel, M.; Takusagawa, F. J. *Org. Chem.* **1985**, 50, 1911–1916. (f) Baldwin, J. E.; Bailey, P. D.; Gallacher, G.; Otsuka, M.; Singleton, K. A.; Wallace, P. M. Tetrahedron 1984, 40, 3695-3708.

⁽¹¹⁾ An example of the alternative stereochemistry from the reaction of ethyl sorbate and a camphor-derived acyl nitroso compound has been reported. Martin, S. F.; Hartmann, M.; Josey, J. A. Tetrahedron Lett. 1992, 33, 3583-3586

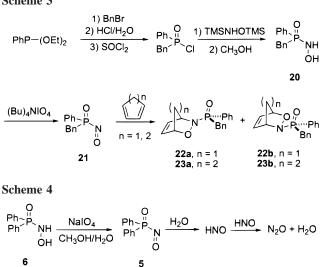
⁽¹²⁾ Keck, G. E.; Webb, R. R.; Yates, J. B. Tetrahedron 1981, 37, 4007-4016

Table 1. Reactions of 5 with Various 1,3-Dienes



planation of the high levels of diastereoselectivity observed with the structurally simple phosphinoylnitroso compound (21) remains uncertain, the direct attachment of the asymmetric center to the reactive nitroso group of 21 would be expected to enhance the diastereoselectivity. Analytical chiral HPLC resolution of the enantiomers of 20 clearly demonstrates the feasibility for the formation of enantiomerically enriched cycloadducts from this reaction.

Finally, oxidative activation or basic decomposition of Nphosphinoylhydroxylamines affords nitroxyl (HNO), the oneelectron reduced form of nitric oxide (NO). Gas chromatographic headspace analysis after periodate oxidation of 6 or 20 in the absence of a conjugated 1,3-diene in 1:1 CH₃OH:H₂O produced nitrous oxide (35 and 49% yield, respectively; Scheme 4). Identification of nitrous oxide, the stable dimerization and Scheme 3



С Ph>P NaOH ŃH -. ОН СН₃ОН/Н₂О 6

dehydration product of nitroxyl, provides strong evidence for the intermediacy of nitroxyl.¹⁴ As with acyl nitroso compounds, the direct hydrolysis of an N-phosphinoylnitroso compound would produce nitroxyl and ultimately nitrous oxide.¹⁵ N-(Diphenylphosphinoyl)hydroxylamine (6) also represents a phosphorus analogue of Piloty's acid (N-hydroxybenzenesulfonamide), a compound known to liberate nitroxyl under basic conditions.¹⁶ Treatment of 6 with sodium hydroxide (10 equiv) in a water/ methanol solution produced nitrous oxide (20% yield) indicative of nitroxyl formation presumably through base-catalyzed disproportionation similar to Piloty's acid (Scheme 4).¹⁶

In summary, N-phosphinoylnitroso compounds represent exciting new intermediates possessing divergent reactivity. The presented results allow them to be considered as new asymmetric N-O heterodienophiles that permit the direct diastereoselective introduction of the phosphinamide functional group, or as a new group of nitroxyl delivery agents.

Acknowledgment. This work was supported by grants (9630310N) from the American Heart Association, the American Cancer Society (IRG-198), and the American Chemical Society Petroleum Research Fund (Type G). Mass spectrometry was performed by the Nebraska Center for Mass Spectrometry. The authors thank Dr. Cynthia Day (Wake Forest University) for performing X-ray crystallographic studies and Professor Eric R. Johnston of the University of North Carolina at Greensboro for performing ³¹P NMR spectroscopy.

Supporting Information Available: Full experimental details including the synthesis and characterization of all compounds including the X-ray crystallographic data of 17, 22a, and 23a (PDF). This material is available free of charge via the Internet at http://pubs.acs.org.

JA9908016

⁽¹³⁾ Crystal data for 22a, C18H18NO2P, monoclinic at 293 K, P21/n (an alternate setting of $P_{21/c} - C_{2h}^{\delta}$ [No. 14]), colorless crystal, a = 16.931(1) Å, b = 5.7138(3) Å, c = 17.551(1) Å, $\beta = 113.559(5)^{\circ}$, Z = 4, R1 = 0.105, wR2 = 0.156, GOF = 1.099. Crystal data for 23a, $C_{19}H_{20}NO_4P$, monoclinic at 293 K, $P2_1/n$ (an alternate setting of $P2_1/c-C^{5}_{2h}$ [No. 14]), colorless crystal, a = 17.092(2) Å, b = 5.927(1) Å, c = 17.851(2) Å, $\beta = 112.576(8)^{\circ}$, $Z = 12.576(8)^{\circ}$ 4, R1 = 0.161, wR2 = 0.114, GOF = 0.997.

⁽¹⁴⁾ Wink, D. A.; Feelisch, M., J. S. In Methods in Nitric Oxide Research; Feelsich, M., Stamler, J. S., Eds.; Wiley: Chichester, 1996; Chapter 28.

^{(15) (}a) Atkinson, R. N.; Storey, B. M.; King, S. B. *Tetrahedron Lett.* **1996**, 37, 9287–9290. (b) Sklarz, B.; Al-Sayab, A. F. J. Chem. Soc. **1964**, 1318– 1320.

⁽¹⁶⁾ Bonner, F. T.; Ko, Y. Inorg. Chem. 1992, 31, 2514-2519.